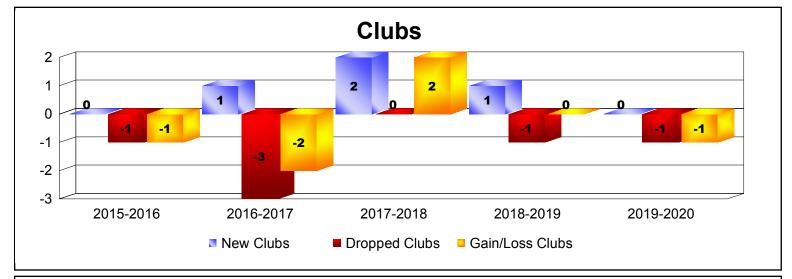
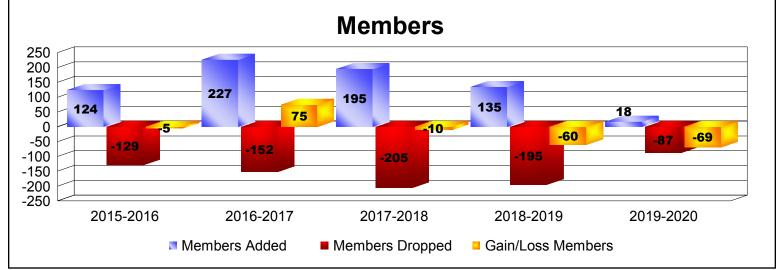
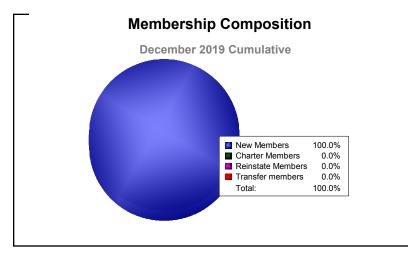
District LA 1

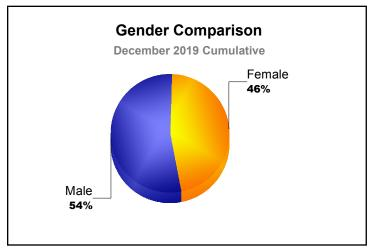
As of December 2019 Cumulative

Year	New Clubs	Dropped Clubs	Gain/ Loss Clubs	New Members	Charter Members	Reinstate Members	Transfer Members	Total Member Added	Total Members Dropped	Gain/ Loss Members
2015-2016	0	-1	-1	103	0	19	2	124	-129	-5
2016-2017	1	-3	-2	185	30	5	7	227	-152	75
2017-2018	2	0	2	99	47	47	2	195	-205	-10
2018-2019	1	-1	0	79	25	15	16	135	-195	-60
2019-2020	0	-1	-1	18	0	0	0	18	-87	-69
Average	1	-1	0	97	20	17	5	140	-154	-14









MBR0065 Page 1 of 1 1/6/2020 4:35:53AM